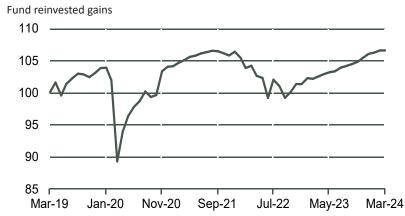
CM-AM HIGH YIELD 2024

INTERNATIONAL BOND FUND

ESG criteria : Committed to ESG criteria⁽¹⁾

Key data as at:	3/28/2024				
Net asset value (NAV):	RC : €106.63				
	RD : €97.07				
Net asset:	€153,345,192.35				
Last dividend 8/21/2023 : €2.18					

PERFORMANCE (internal source and/or SIX)



(12 months Period)*	YTD**	3 months* 6	months*	1 year*	3 years*	5 years*	10 years*
Fund	0.53%	0.53%	2.07%	3.99%	1.45%	6.65%	-
		2023	2022	2021	2020	2019	
Fund		4.65%	-4.75%	2.26%	0.21%	8.93%	6

Performance net of fees

Past performance is no gauge of future results

Historical Volatilities

(12 months p	eriod)*	1 year	3 years	5 years
Fund (weekly	date)	0.66%	2.48%	6.93%

*End date: 3/28/2024

**YTD: performance since the last NAV year n-1

MAIN HOLDINGS

UNION + (IC)	9.65%
BFCM EM 210524 3,0000%	5.35%
BNP PA EM 170225 2,3750%	3.23%
LEONARDO 4,875%05-240325	2.97%
RENAUL EM 180424 1,0000%	2.96%
OLIVET EM 110424 4,0000%	2.95%
LUFTHA EM 110225 2,8750%	2.59%
DEUTSC EM 170225 2,7500%	2.59%
UNIPOL EM 180325 3,0000%	2.59%
BSCH EM 180325 2,5000%	2.57%

Crédit Asset Management

MONTHLY MANAGEMENT SUMMARY

March 28 2024

*Rating - Source - Morningstar, Inc. All rights reserved. Definitions and methodologies are available on our website: www.creditmutuel-am.eu. Past performance is no gauge of future results.

CHARACTERISCS

Risk and return profile

V	With lower risk,					With higher risk,			
p	potentially lower return					potential	lly higher r	eturn	
	1	2	3	4	5	6	7		

Major risks not taken into account by the indicator

Credit risk, counterparty risk, Impact of techniques such as derivative investments

Management objective

The investment objective of this UCITS, which is a SICAV sub-fund, is to outperform the yield on the French government bond OAT 1.75% 25 November 2024 (FR0011962398) (as an illustration the annual return on the OAT is 0.07% as at 19/07/2018) by investing in high yield securities with a low or no rating, over an investment horizon from the date of creation of the fund to the last NAV of 2024 (31/12/2024).

Characteristics of the	fund	
characteristics of the	lullu	tuel-
		tmut
		redi
ISIN code:	RC : FR0013336773 RD : FR0013336765	he c
Category :	High yield maturity bonds	on t
	0 , ,	licy
Legal form :	Open-ended investment company (SICAV) under French law	ient Pc
Allocation of earnings:	Capitalization and Distribution	estm
Minimum recommanded Until the last NAV of 2024		ole Inve
Feeder: no	Master:	nsit
Valuation frequency:	Daily	odsa
Managers:	SAYAC Olivier POQUET Jean-Sébastien	6 (Environmental, Social and Governance) - For more information, please refer to our Responsible Investment Policy on the creditmutuel on website
Asset Management	CREDIT MUTUEL ASSET MANAGEMENT	er to
Company:	4, rue Gaillon - 75002 Paris	e refi
Website:	www.creditmutuel-am.eu	ease
Depositary:	BFCM	lq ,
Main custodian:	BFCM	atior
	4, rue Frédéric-Guillaume Raiffeisen 67000 Strasbourg	ıforma
Unit creation date:	10/19/2018	ore ii
Cube evintion /vedement	ion	r me
Subscription/redempt		- Fc
Securities in fractions of		nce)
Initial minimum subscript		erna
Later minimum subscripti Subscription and redemp		3006
before 9:00 AM on NAV) pu
Entry fee:	1.00% maximum	ial a
Exit fee:	2,00% until the last NAV of	Soci
	september 2024	ental,
Management fees		onm
Management fees:	0.51%	invir
		G (E
		(1)ES

CM-AM HIGH YIELD 2024



MANAGEMENT COMMENTARY

March ended with a status quo for sovereign yields on both sides of the Atlantic. In spite of the apparent stability of yields, there was nevertheless significant volatility, with a gap of 25bp and 20bp between the high and low points for the US and German 10-year yields. At its meeting on 20 March, the Fed kept its key interest rates unchanged for the fifth time in a row, at their highest level in 23 years. Similarly, the ECB left its monetary policy unchanged. The surprise came from the Swiss National Bank, which beat its peers to a first 0.25% rate cut, in view of the "reduced inflationary pressure". The BTP-Bund spread continued to tighten, while the OAT-Bund spread underperformed following the announcement of a higher-than-expected deficit of 5.5% of GDP in 2023. On the credit side, the euro High Yield segment posted a monthly performance of +0.44% thanks to the outperformance of the BB rating category (+1.04%), while the B category recorded a performance of -0.42% and the category rated CCC or lower underperformed strongly, with a performance of -3.86%. Given the increase in idiosyncratic risk, we sold our residual positions in Altice France and Intrum. The portfolio composition also remains broadly unchanged.

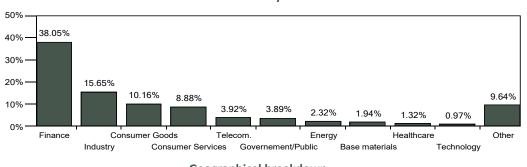
PORTFOLIO ANALYSIS AND YIELDS (Source SIX)

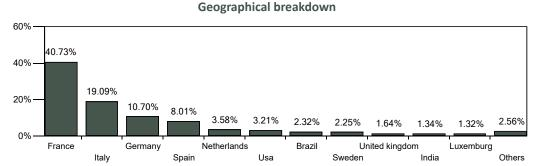
Return/risk ratio over 12 successive months*: Highest return/risk since the reference date*: Sharpe Ratio since the reference date**: Maximum loss since the reference date: Yield to maturity*** :		Overall sensitivity on the date of NAV calculation: Allowed range of sensitivity (AMF): % of aggregate securities issued by the group: Number of investment lines in the portfolio:	0.50 0 à 7 5.30% 55
---	--	--	------------------------------

Past performance is no gauge of future results *End date: 3/28/2024

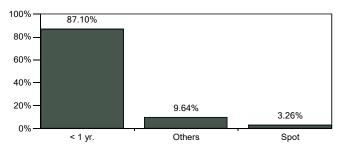
**Benchmark investment rate: Eonia capitalised

***Annual rate of return expected for the fund on the reporting date (after fund management fees and excluding charges applicable to the investment vehicle held, if said vehicle has been selected as part of a life insurance policy). This rate is in no way an undertaking to deliver a return nor a commitment on the part of CM Asset Management. It is provided simply as a guide as it does not take account of potential defaults by issuers, which can be particularly significant in this asset class (high yield) and can ultimately lead to a loss of capital.





Breakdown by maturity



	BBB	A	BB	В	Others
	50.55%	2.26%	31.03%	3.23%	12.90%

Portfolio breakdown by LT rating

*WAL: Weighted Average Life until the maturity date of the securities.

Article 8: This UCITS promotes environmental, social and governance (ESG) criteria within the meaning of Article 8 of the Sustainable Finance Disclosure Regulation (EU) 2019/2088 (SFDR).

The Key Information Document (KID), the management process and the prospectus are available on the website (www.creditmutuel-am.eu). The KID must be provided to the subscriber prior to each subscription.

Disclaimer: The information contained in this document in no way constitutes investment advice and you alone are responsible for whatever use you make thereof. Investment in a mutual fund can carry risks. The investor may not recover the amount that he or she has invested. Should you wish to invest, please contact your financial advisor to determine the most suitable investment solutions for you depending on your objectives, your knowledge of and experience in the financial markets, your financial circumstances and your sensitivity to risk. Your financial advisor will also be able to discuss the potential risks with you. This fund must not be offered, sold or transferred, by any means, in the United States of America (including its territories and possessions), or for the benefit, -2 - directly, or indirectly, of any natural person or legal entity residing or established in the United States of America, a US citizen or a US Person. The reproduction or use of this document is strictly prohibited without the explicit approval of Crédit Mutuel Asset Management.

Breakdown by sector